PHOTON IS OUR BUSINES:



Infrared detector module with preamp

C12496-046

Easy-to-use detector module with built-in preamp

The C12496-046 is a detector module with integrated amplifier which can detect infrared light simply by connecting a DC power supply. It is suitable for detecting CO₂ lasers. We can also customise this module to suit your application.

Features

- Compact size
- Easy to use Operates just by connecting to DC power supply
- → Circuit design optimized for detector characteristics

- Applications

- **CO2 laser detection**
- **→** Infrared detection

Accessories

- 4-conductor cable for room-temperature types (for DC power supply) A4372-02: 2 m (connector installed at one end)
- **■** Instruction manual

Structure

Parameter	Symbol	Specification	Unit
Detector	-	Photon drag detector (B749)	-
Photosensitive area -		φ4.6	mm

➡ Absolute maximum ratings

Parameter	Symbol	Condition	Value	Unit
Supply voltage	Vcc		±18	V
Incident light level	-	CW light	1	W/cm ²
		Pulsed light*	10	MW/cm ²
Operating temperature	Topr		0 to +40	°C
Storage temperature	Tstg		-20 to +50	°C

^{*} Not to exceed 1J/cm²

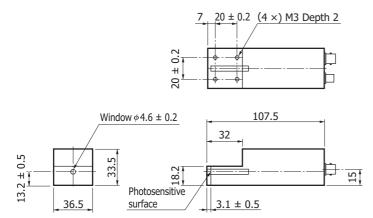
Note: Exceeding the absolute maximum ratings even momentarily may cause a drop in product quality. Always be sure to use the product within the absolute maximum ratings.

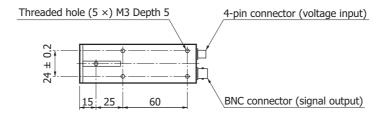
■ Electrical and optical characteristics (Ta=25 °C, Vcc=±15 V)

Parameter	Symbol	Condition	Min.	Тур.	Max.	Unit
Element temperature	Td		-	25	-	°C
Peak sensitivity wavelength	λр		-	10.6	-	μm
Photosensitivity	S	λ=λρ	1.0×10^{-2}	1.3×10^{-2}	-	V/W
Noise equivalent power	NEP	λ=λρ	-	3.0×10^{-12}	7.5×10^{-2}	W/Hz ^{1/2}
Fraguency reconnect1	fcL	-3 dB	-	50	-	Hz
Frequency response*1	fcH	fcH -3 db	450	500	-	kHz
Output impedance	Zo		-	50	-	Ω
Maximum output voltage	-	RL=1 kΩ	±12	±13	-	V
Supply voltage*2	Vcc		±14.5	±15.0	±15.5	V
Current consumption	-	Vcc= ±15 V	-	±15	±30	mA

^{*1:} Amplifier only

► Dimensional outline (unit: mm)







Pin no.	Pin connection	Lead color	
1	Vcc=+15 V	White	
2	GND	Black/white/blue	
3	GND	stranded wire	
4	Vcc=-15 V	Blue	

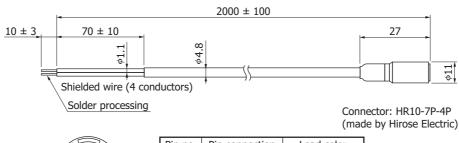
Tolerance unless otherwise noted: ±1

KIRDA2031EA



^{*2:} Recommended DC power supply (analog power supply): ±15 V Current capacity: More than 1.5 times the maximum current consumption Ripple noise: 5 mVp-p or less

Cable A4372-02





Pin no.	Pin connection	Lead color	
1)	+15 V	White	
2	GND	Black/white/blue	
3	GND	stranded wire	
4	-15 V	Blue	

Tolerance unless otherwise noted: ±1

KIRDA0196EE

Precautions

- · Always use a dual-polarity (±15 V) power supply to operate this detector. Never use a single-polarity (+15 V or -15 V only) power supply. Using a single-polarity power supply may cause the amplifier in the detector module to break down.
- Be careful not to apply excessive force to the detector surface. Applying excessive force may damage the light input window. Do not directly touch the light input window with bare hands. If dust or dirt gets on the window, wipe it gently using ethyl alcohol.
- · Do not drop this product or do not apply excessive shock to it.

Related information

http://www.hamamatsu.com/sp/ssd/doc_en.html

- Precautions
 - Notice
- Technical information
 - · Infrared detectors/technical information

Information described in this material is current as of February, 2014.

Product specifications are subject to change without prior notice due to improvements or other reasons. This document has been carefully prepared and the information contained is believed to be accurate. In rare cases, however, there may be inaccuracies such as text errors. Before using these products, always contact us for the delivery specification sheet to check the latest specifications.

Type numbers of products listed in the delivery specification sheets or supplied as samples may have a suffix "(X)" which means preliminary specifications or a suffix "(Z)" which means developmental specifications.

The product warranty is valid for one year after delivery and is limited to product repair or replacement for defects discovered and reported to us within that one year period. However, even if within the warranty period we accept absolutely no liability for any loss caused by natural disasters or improper product use.

Copying or reprinting the contents described in this material in whole or in part is prohibited without our prior permission.

HAMAMATSU

www.hamamatsu.com

HAMAMATSU PHOTONICS K.K., Solid State Division

1126-1 Ichino-cho, Higashi-ku, Hamamatsu City, 435-8558 Japan, Telephone: (81) 53-434-3311, Fax: (81) 53-434-5184
U.S.A.: Hamamatsu Corporation: 360 Foothill Road, P.O.Box 6910, Bridgewater, N.J. 08807-0910, U.S.A., Telephone: (1) 908-231-0960, Fax: (1) 908-231-1218
Germany: Hamamatsu Photonics Deutschland GmbH: Arzbergerstr. 10, D-82211 Herrsching am Ammersee, Germany, Telephone: (49) 8152-375-0, Fax: (49) 8152-265-8
France: Hamamatsu Photonics France S.A.R.L.: 19, Rue du Saule Trapu, Parc du Moulin de Massy, 91882 Massy Cedex, France, Telephone: 33-(1) 69 53 71 00, Fax: 33-(1) 69 53 71 10
United Kingdom: Hamamatsu Photonics UK Limited: 2 Howard Court, 10 Tewin Road, Welwyn Garden City, Hertfordshire AL7 1BW, United Kingdom, Telephone: (44) 1707-294888, Fax: (44) 1707-32577.
North Europe: Hamamatsu Photonics Norden AB: Thorshamnsgatan 35 16440 Kista, Sweden, Telephone: (46) 8-509-031-01
Italy: Hamamatsu Photonics Italia S.R.L.: Strada della Moia, 1 Int. 6, 20020 Arese, (Milano), Italy, Telephone: (39) 02-935-81-733, Fax: (39) 02-935-81-741
China: Hamamatsu Photonics (China) Co., Ltd.: 1201 Tower B, Jiaming Center, No.27 Dongsanhuan Beilu, Chaoyang District, Beijing 100020, China, Telephone: (86) 10-6586-6006, Fax: (86) 10-6586-2866