

PHOTON IS OUR BUSINESS



One-dimensional PSD

S8543

Long, narrow photosensitive area and surface mountable package

The S8543 is a one-dimensional PSD with a long, narrow photosensitive area sealed in a surface mountable chip carrier package. The photosensitive area of 0.7×24 mm delivers excellent position detection characteristics. Hamamatsu also provides the L5586 infrared LED compatible with the S8543.

Features

- Long, narrow photosensitive area: 0.7 × 24 mm
- Chip carrier package for surface mount (t=1.36 mm)
- **Excellent position detection characteristics and resolution**

Applications

- Position detection of optical pickup head
- **Distance measurement**
- **→** Displacement measurement
- Position detection, etc.

→ Absolute maximum ratings (Ta=25 °C)

Parameter	Symbol	Value	Unit
Reverse voltage	VR max	7	V
Operating temperature	Topr	-10 to +75	°C
Storage temperature	Tstg	-20 to +80	°C

Note: Exceeding the absolute maximum ratings even momentarily may cause a drop in product quality. Always be sure to use the product within the absolute maximum ratings.

Electrical and optical characteristics (Ta=25 °C)

Parameter	Symbol	Condition	Min.	Тур.	Max.	Unit
Spectral response range	λ		-	320 to 1100	-	nm
Peak sensitivity wavelength	λр		-	960	-	nm
Photo sensitivity	S	λ=λρ	-	0.58	-	A/W
Dark current	ID	VR=5 V	-	1	15	nA
Rise time	tr	RL=1 kΩ, VR=5 V λ =780 nm, 10 to 90%	-	20	50	μs
Terminal capacitance	Ct	VR=5 V, f=10 kHz	-	65	130	pF
Interelectrode resistance	Rie	Vb=0.1 V	100	140	180	kΩ
Position detection error	Е	λ=900 nm, VR=5 V φ200 μm *1	-	±50	±250	μm
Position resolution	ΔR	Io=1 μA, B=1 kHz *2	-	0.6	-	μm
Saturation photocurrent*3	Ist	VR=5 V	200	-	-	μΑ

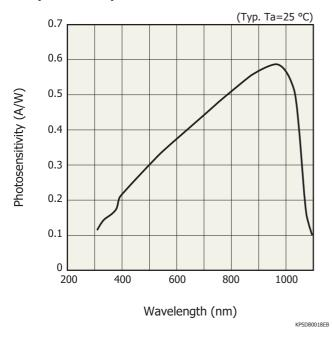
^{*1:} Within ±75% from center to end of photosensitive area

- · Frequency bandwidth: 1 kHz
- · Photocurrent: 1 μA
- · Equivalent input noise voltage of circuit: 1 μV (1 kHz)
- · Interelectrode resistance: Typical value (refer to the specification table)

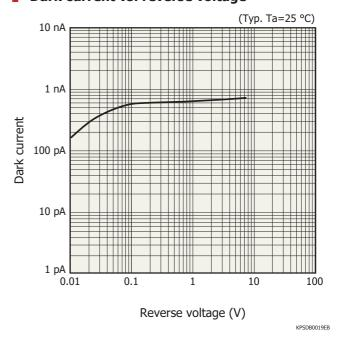
^{*2:} This is the minimum detectable light spot displacement. The detection limit is indicated by the distance on the photosensitive surface. The numerical value of the resolution of a position sensor using a PSD is proportional to both the length of the PSD and the noise of the measuring system (resolution deteriorates) and inversely proportional to the photocurrent (incident energy) of the PSD (resolution improves). The resolution value listed in this datasheet was calculated under the following conditions.

^{*3:} This is the upper limit of photocurrent linearity. The upper limit is defined as a point where the photocurrent output deviates 10% from the linearity.

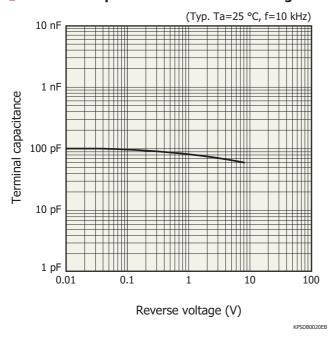
Spectral response



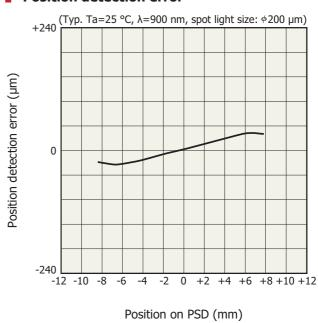
₽ Dark current vs. reverse voltage



- Terminal capacitance vs. reverse voltage

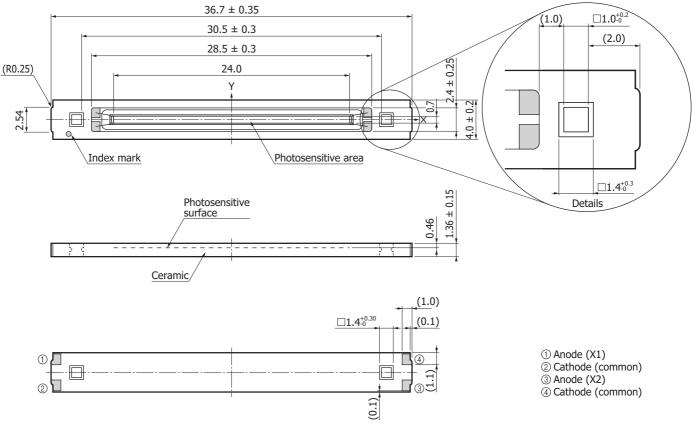


- Position detection error



KPSDB0021EB

Dimensional outline (unit: mm)



KPSDA0058EB

Related information

www.hamamatsu.com/sp/ssd/doc en.html

- Precautions
- · Disclaimer
- · Surface mount type products
- Technical information
- · PSD

Information described in this material is current as of October 2017.

Product specifications are subject to change without prior notice due to improvements or other reasons. This document has been carefully prepared and the information contained is believed to be accurate. In rare cases, however, there may be inaccuracies such as text errors. Before using these products, always contact us for the delivery specification sheet to check the latest specifications.

The product warranty is valid for one year after delivery and is limited to product repair or replacement for defects discovered and reported to us within that one year period. However, even if within the warranty period we accept absolutely no liability for any loss caused by natural disasters or improper product use. Copying or reprinting the contents described in this material in whole or in part is prohibited without our prior permission.

MAMATSU

www.hamamatsu.com

HAMAMATSU PHOTONICS K.K., Solid State Division

1126-1 Ichino-cho, Higashi-ku, Hamamatsu City, 435-8558 Japan, Telephone: (81) 53-434-3311, Fax: (81) 53-434-5184

1120-1 ICTIII10-CTIO, HIGGSTIF-KU, HaffidfindLSU City, 4:53-6558 Japan, Telephone: (81) 53-434-5311, FaX: (61) 53-434-5184
U.S.A.: Hamamatsu Corporation: 360 Foothill Road, Bridgewater, N.J. 08807, U.S.A., Telephone: (1) 908-231-960, Fax: (1) 908-231-1218, E-mail: usa@hamamatsu.com
Germany: Hamamatsu Photonics Deutschland GmbH: Arzbergerstr. 10, D-82211 Herrsching am Ammersee, Germany, Telephone: (49) 8152-375-0, Fax: (49) 8152-265-8, E-mail: info@hamamatsu.de
France: Hamamatsu Photonics France S.A.R.L.: 19, Rue du Saule Trapu, Parc du Moulin de Massy, 91882 Massy Cedex, France, Telephone: 33-(1) 69 53 71 00, Fax: 33-(1) 69 53 71 10, E-mail: infos@hamamatsu.dr
United Kingdom: Hamamatsu Photonics IX Limited: 2 Howard Court, 10 Tewin Road, Welvyn Garden Grit, Hertfordshire ALT 1BW, United Kingdom, Telephone: (49) 707-294888, Fax: (49) 1707-294888, Fax: (49) 1707-325777, E-mail: info@hamamatsu.se
Italy: Hamamatsu Photonics Ixalia S.r.l.: Strada della Moia, i int. 6, 20020 Arese (Milano), Italy, Telephone: (46)8-509 031 00, Fax: (46)8-509 031 01, E-mail: info@hamamatsu.se
Italy: Hamamatsu Photonics (China) Co., Ltd.: 81201, Jiaming Center, No.27 Dongsanhuan Bellu, Chaoyang District, Beijing 100020, China, Telephone: (86) 10-6586-6006, Fax: (86) 10-6586-2866, E-mail: info@hamamatsu.com.cn
Taiwan: Hamamatsu Photonics Taiwan Co., Ltd.: 87-3, No. 158, Section2, Gongdao 5th Road, East District, Hsinchu, 300, Taiwan R.O.C. Telephone: (886)03-659-0081, Fax: (886)03-659-0081, E-mail: info@tw.hpk.co.jp